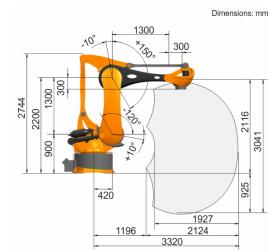




KR 700 PA



Workspace graphic



Technical data

Maximum reach	3320 mm	
Rated payload	700 kg	
Rated supplementary load, rotat-	0 kg / 0 kg / 50 kg	
ing column / link arm / arm		
Rated total load	750 kg	
Pose repeatability (ISO 9283)	± 0.08 mm	
Number of axes	4	
Mounting position	Floor	
Footprint	-	
Weight	approx. 2850 kg	

Axis data

±185 °
-120 ° / 10 °
-10 ° / 150 °
-
-
±350 °
76 °/s
76 °/s
67 °/s
-
-
168 °/s

Operating conditions

Ambient temperature during oper- 0 °C to 55 °C (273 K to 328 K) ation

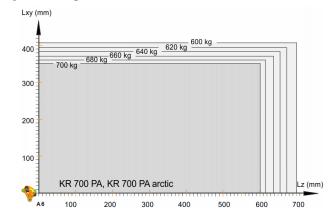
Protection rating

Protection rating (IEC 60529)	IP65
Protection rating, robot wrist (IEC 60529)	IP65

Controller

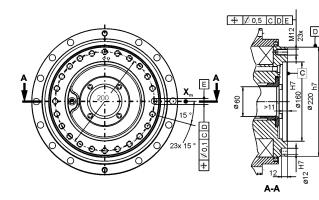
Controller

Payload diagram



Mounting flange

Maße / Dimensions: mm



Details provided about the properties and usability of the products are purely for information purposes and do not constitute a guarantee of these characteristics. The extent of goods delivered and services performed is determined by the subject matter of the specific contract. No liability accepted for errors or omissions. 0000-170-847 / V2.2 / 01.06.2022 / en

KR C4

KUKA Deutschland GmbH Zugspitzstrasse 140, 86165 Augsburg, Germany. Tel.: +49 821 797-4000, www.kuka.com